Guitar Sight-Reading

Lesson Ten: The Natural Notes on Six Strings


Exercise One:

The notes A B C D E F and G are called natural notes.

There are half-steps between the two pairs B - C and E - F. All other notes are a step apart. Slurs indicate half-steps.


This is the A natural minor scale.


The A natural minor scale can be played on the 5th string as follows:





Exercise Two:


Play the notes A through G on all six strings without going above the 10th fret.














Exercise Three: Play the A natural minor scale in four positions as shown.

